

ORANGE COUNTY DEVELOPMENT BOARD 1300 S. GRAND AVENUE, BLDG. B, 3<sup>RD</sup> FLOOR SANTA ANA, CA 92705-4407 PHONE: (714) 480-6500

# Orange County Development Board Service Delivery and Performance Committee

April 13, 2017 1:00 P.M. Orange County One-Stop Center Garden Grove Conference Room (2<sup>nd</sup> Floor)

7077 Orangewood Ave. Garden Grove, CA 92841



**AGENDA** 

### **CALL TO ORDER**

The agenda contains a description of each item to be considered. No action will be taken on items not appearing in this agenda.

#### **PUBLIC PARTICIPATION**

Members of the public may address the Service Delivery and Performance Committee on items listed within this agenda so long as the subject matter is within the jurisdiction of the Committee.

1. MINUTES ACTION

The minutes of the February 9, 2017 Service Delivery and Performance Committee meeting will be presented for review and approval.

#### 2. WIOA PERFORMANCE REPORTS

INFORMATION

Staff will present the WIOA Performance Reports for all programs for the period ending February 2017.

### 3. PROGRAM FUNDING EXPENDITURE REPORTS

**INFORMATION** 

Staff will present the Expenditure Reports for all programs for the period ending February 2017.

4. UPDATE ON THE ONE-STOP CENTER SYSTEM

**INFORMATION** 

Staff will provide an update on the One-Stop Center System.

- ONE-STOP CENTER SYSTEM FUNDING RECOMMENDATIONS
   One-Stop Center System funding recommendations for Program Year 2017-18 will be presented for review and approval.
- 6. YOUNG ADULT SERVICES FUNDING RECOMMENDATIONS ACTION Young Adult Services funding recommendations for Program Year 2017-18 will be presented for review and approval.
- 7. WORKFORCE SERVICES FUNDING RECOMMENDATIONS ACTION Workforce Services funding recommendations for Program Year 2017-18 will be presented for review and approval.

#### **ADJOURNMENT**

If you need special assistance to participate in this meeting, call (714) 480-6500 or the TDD at (714) 834-7163. Please call 48 hours in advance to allow the County to make reasonable arrangements to ensure accessibility to this meeting. (28 CFR 35.102-35.104 American Disabilities Act Title II).

To obtain copies of OCDB Agendas and Attachments, visit our website at: www.ocboard.org or contact the Orange County Development Board Administrative Office: 1300 S. Grand Avenue, Bldg. B, 3<sup>rd</sup> Floor, Santa Ana, CA 92705 – (714) 480-6500.

#### Item #1 - ACTION

# Minutes Recommendation Summary April 13, 2017

# Orange County Development Board Service Delivery & Performance Committee

February 9, 2017 1:00 P.M.

Orange County One-Stop Center Garden Grove Conference Room (2<sup>nd</sup> Floor) 7077 Orangewood Ave. Garden Grove, CA 92841

#### **MINUTES**

Present:

Rob Claudio Alireza Jazayeri John Luker Barbara Mason Lauray Holland-Leis Alan Woo **Guests:** 

Maryanne Rayos
Al Rodriguez
Mary Dang
Michelle Foster
Nina Reyes
Kimberly May
Doug Wooley
Kristina Meza
Albert Steve
David Baquerizo
John Gutierrez
DT Vaun
Esther Landin

Patricia Haro Kenneth Kiesselbach

Remy Harris

# CALL TO ORDER

Barbara Mason called the meeting to order at 1:04 p.m.

1. MINUTES ACTION

The minutes of the April 14, 2016 Service Delivery and Performance Committee meeting were presented for review and approval.

Rob Claudio motioned to approve. Barbara Mason seconded. John Luker, Alireza Jazayeri and Lauray Holland-Leis abstained. Motion passed.

#### 2. COMMITTEE SCOPE

**DISCUSSION** 

Staff presented information on the Service Delivery & Performance Committee scope of responsibilities related to the One-Stop Center System and Youth/Young Adult Services.

#### 3. OC REGIONAL AND UNIFIED LOCAL PLAN

ACTION

Staff presented the outline for a six month service alignment strategy for Program Year 2017-18.

John Luker motioned to approve. Rob Claudio seconded. Motion passed.

#### 4. ANAHEIM / OC JOB FAIR

**ACTION** 

Staff presented the framework for a MOU with the City of Anaheim, City of Santa Ana and OCDB/County of Orange for the annual Anaheim/OC Job Fair.

Lauray Holland-Leis motioned to approve. Alan Woo seconded. Motioned passed.

#### 5. PERFORMANCE REPORTS

INFORMATION

Staff presented the Performance Reports for all programs for the period ending December 31, 2016.

6. PROGRAM FUNDING EXPENDITURE REPORTS

**INFORMATION** 

Staff presented the Expenditure Reports for all programs for the period ending December 31, 2016.

The meeting adjourned at 2:51pm.

### Item #2- INFORMATION

# WIOA PERFORMANCE REPORTS Recommendation Summary April 13, 2017

### **BACKGROUND:**

The Service Delivery & Performance Committee routinely reviews performance data to assess overall performance. Staff will present performance reports for programs as of February 28, 2017.

# **RECOMMENDATION(S):**

Receive and File

# ATTACHMENT(S):

WIOA Performance Report

# Orange County Development Board WIOA Adult and Dislocated Worker Performance Report for PY 2016-17 As of February 28, 2017

#### **ADULT**

	NORTHERN REGION			SOUTHERN REGION			BUENA PARK SATELLITE			OCDB TOTAL		
(Cumulative, 07/01/16 to 02/28/2017)	Actual	Contract Plan (as of 02/28/2017)	% Achieved	Actual	Contract Plan (as of 02/28/2017)	% Achieved	Actual	Contract Plan (as of 02/28/2017)	% Achieved	Actual	Contract Plan (as of 02/28/2017)	% Achieved
Total Participants Registered	350			325			26			701		
Carried In	175			155			26			356		
New Registrants	175	174	100.57%	170	174	97.70%				345	348	99.14%
Exited	130	142	91.55%	150	124	120.97%	18	21	85.71%	298	287	103.83%

#### DISLOCATED WORKER

	NORTHERN REGION			SOUTHERN REGION			BUENA PARK SATELLITE			OCDB TOTAL		
(Cumulative, 07/01/16 to 02/28/2017)	Actual	Contract Plan (as of 02/28/2017)	% Achieved	Actual	Contract Plan (as of 02/28/2017)	% Achieved	Actual	Contract Plan (as of 02/28/2017)	% Achieved	Actual	Contract Plan (as of 02/28/2017)	% Achieved
Total Participants Registered	385			468			37			890		
Carried In	124			197			37			358		
New Registrants	261	261	100.00%	271	261	103.83%	-			532	522	101.92%
Exited	147	98	150.00%	253	158	160.13%	24	30	80.00%	424	286	148.25%

Data Source: State CalJOBS System

Legend:

At less than 80% of the goal

At or above 80% but below 90%

At or above 90% but below 100%

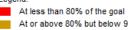
Met or exceeded 100% of the goal

# Orange County Development Board WIOA Young Adult - Enrollments Performance Report for PY 2016-17 As of February 28, 2017

		LA HABRA - REGION 1 and ISY					OCAPICA - REGION 2			OCAPICA - REGION 3		OCAP	ICA - RE	GION 4	OCAP	ICA - RE	GION 5	
	Brea, Fullerton, La Habra, Placentia, Yorba Linda				Buena Park, Cypress, La Palma, Los Alamitos, Stanton, Westminster			Costa Mesa, Fountain Valley, Huntington Beach, Seal Beach			Garden Grove, Orange, Villa Park			Irvine, Newport Beach, Tustin				
		In-Schoo	I	Oı	ut-of-Sch	ool	Οι	ıt-of-Sch	ool	0ι	ıt-of-Sch	ool	Oı	ıt-of-Sch	ool	Oı	ıt-of-Sch	ool
Grant Term - 07/01/16 to 06/30/17 (Cumulative, 07/01/16 to 2/28/17)	Actual	Contract Plan as of 2/28/17	% Achieved	Actual	Contract Plan as of 2/28/17	% Achieved	Actual	Contract Plan as of 2/28/17	% Achieved	Actual	Contract Plan as of 2/28/17	% Achieved	Actual	Contract Plan as of 2/28/17	% Achieved	Actual	Contract Plan as of 2/28/17	% Achieved
	39			65			55			47			80			48		
Carry-In	6			24			23			21			73			17		
New Enrollments	33	72	45.83%	41	45	91.11%	32	30	106.67%	26	30	86.67%	7	5	140.00%	31	37	83.78%
Exits	7	7	100.00%	26	13	200.00%	19	12	158.33%	11	9	122.22%	49	38	128.95%	11	8	137.50%

	OCAP	OCAPICA - REGION 6		KRA - REGION 7		SADDLEBACK - REGION 8			OCDB TOTAL						
		rest, Missi o Santa M	• .	Aliso Viejo, Laguna Beach, Laguna Hills, Laguna Niguel, Laguna Woods			Dana Point, San Clemente, San Juan Capistrano								
	Ou	ıt-of-Sch	ool	Ou	ıt-of-Sch	ool		ıt-of-Scho			In-Schoo			ut-of-Sch	
Grant Term - 07/01/16 to 06/30/17		Contract			Contract			Contract			Contract			Contract	
(Cumulative, 07/01/16 to 2/28/17)	Actual	Plan	%	Actual	Plan	%	Actual	Plan	%	Actual	Plan	%	Actual	Plan	%
	Actual	as of 2/28/17	Achieved	Actual	as of 2/28/17	Achieved	Actual	as of 2/28/17	Achieved	Actual	as of 2/28/17	Achieved	Actual	as of 2/28/17	Achieved
	11	2/20/11		8	2/20/17		24	2/20/11		39	2/20/17		338	2/20/17	
Carry-In	0			0			1			6			159		
New Enrollments	11	45	24.44%	8	41	19.51%	23	45	51.11%	33	72	45.83%	179	278	64.39%
Exits	1	0		0	0		7	1	700.00%	7	5	140.00%	124	69	179.71%

Data Source: State CalJOBS System



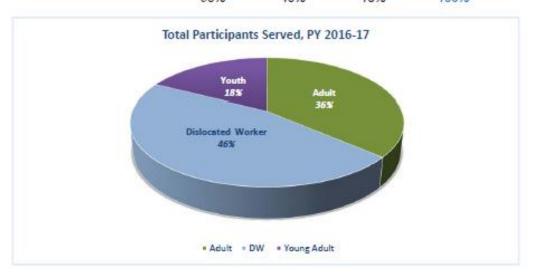
At or above 80% but below 90%
At or above 90% but below 100%

Met or exceeded 100% of the goal

# Orange County Development Board WIOA Adult, Dislocated Worker and Young Adult Programs Performance Report for PY 2016-17 As of February 28, 2017

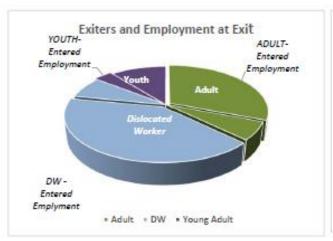
Cumulative, 07/01/16 to 02/28/17

	TOTAL PARTI	CIPANTS SE	RVED	
	Adult	DW	Young Adult	TOTAL
PY 2016-17	701	890	338	1929
	36%	46%	18%	100%



Cumulative, 07/01/16 to 02/28/17

	EXITERS	, PY2016-17	15	
	Adult	DW	Young Adult	TOTAL
Exiters	232	312	91	635
Real time Outcomes:				
Entered Employment	190	266	29	485
%	82%	85%	32%	
Attained Certificate	56	80	15	151
96	24%	26%	16%	





# <u>Item #3 – INFORMATION</u>

# PROGRAM FUNDING EXPENDITURE REPORTS Recommendation Summary April 13, 2017

# **BACKGROUND:**

The Service Delivery & Performance Committee routinely reviews provider expenditures to assess overall program expenditures. Expenditure data is presented through February 28, 2017.

# **RECOMMENDATION(S):**

Receive and File

# ATTACHMENT(S):

WIOA Expenditure Reports

# Service Delivery & Performance Annual Expenditure Report FY 2016/17 Through February 28, 2017 WIOA

	By Fund											
4	2004	59 49 89 5	-03	Business Services	County General	~		8		S. 13	Supervised	
A9 (5)	Adult	Dislocated Worker	Youth	Rapid Response	Fund	OC4VETS	SSA	LEAP	SCSEP	VEAP 7	Population	Total
Budget	\$ 1,915,215.00	\$ 2,773,447.00	\$ 2,768,000.00	\$ 465,204.15	\$ 32,600.00	\$ 433,540.00	\$ 2,187,752.00	\$ 571,163.00	\$ 691,853.00	\$ 11,106.00	\$ 225,000.00	\$ 12,074,880.15
Expenses	\$ 1,332,998.59	\$ 1,823,563.61	\$ 984,330.27	\$ 350,246.02	\$ 5,420.53	\$ 197,105.06	\$ 1,493,469.11	\$ 340,400.23	\$ 454,386.76	\$ 10,693.10	\$ 72,653.91	\$ 7,065,267.19
%	69.60%	65.75%	35.56%	75.29%	16.63%	45.46%	68.27%	59.60%	65.68%	96.28%	32.29%	58.51%

# <u>Item #4 – INFORMATION</u>

# UPDATE ON THE ONE-STOP CENTER SYSTEM Recommendation Summary April 13, 2017

# **BACKGROUND:**

Staff will provide an update on the One-Stop Center System.

# **RECOMMENDATION(S):**

Receive and File

# ATTACHMENT(S):

None

## Item #5 - ACTION

# ONE-STOP CENTER SYSTEM FUNDING RECOMMENDATIONS Recommendation Summary April 13, 2017

#### **BACKGROUND:**

The WIA Comprehensive/Satellite One-Stop Centers and Business Services Request for Proposal (RFP) was released on December 4, 2012. FY 2017-18 is the final year of a five year cycle. ProPath, Inc. is the One-Stop Operator and primary service provider. Other providers procured through either the Workforce Services and/or the Employment and Economic Development Services RFPs may also provide ancillary services to support the One-Stop System.

### **RECOMMENDATION(S):**

- Comprehensive One-Stop Centers and Business Services funding allocations are listed below. All related agreements may be executed at lesser amounts or not executed at all. All funding is considered an "up to" amount.
  - a. Fund <u>ProPath, Inc.</u> \$7,412,292 for Adult, Dislocated Worker, Rapid Response, SCSEP, OC4VETS, Welfare-to-Work and Supervised Population programs.

Job Seeker Services (Adult & Dislocated Workers)	\$ 3,785,409
Business Services (Rapid Response)	\$ 350,000
SCSEP	\$ 691,853
OC4VETS	\$ 433,540
Welfare-to-Work	\$ 2,000,940
Supervised Population	\$ 150,550
TOTAL	\$ 7,412,292

- b. Fund Orange County Asian Pacific Islander Community Alliance (OCAPICA) \$561,812 for SSA Welfare to Work Programs Work Experience, Vocational Training and EPP Services.
- c. Fund <u>Working Wardrobes</u> \$265,355 for the Linking to Employment Activities Pre-Release Program (LEAP 2).
- 2. Direct staff to determine final FY 2017-18 funding allocations within the parameters outlined in Recommendation #1a-c above as well as divide between North, South, and Affiliate locations.
- 3. Without further OCDB approval, staff may shift funds between funding streams to maximize service provision.
- 4. If WIOA funds allocated by the State and/or the carry-in from FY 2016-17 is less than or greater than the estimated amounts, authorize staff to adjust allocations based on percentage increases or decreases.

- 5. Without further OCDB approval, authorize staff to exercise a cost contingency increase not to exceed a total of ten (10) percent of the contract amounts.
- 6. If negotiations do not yield a contract with a current Provider, authorize staff to negotiate with other fundable providers as procured through the WIA Comprehensive/Satellite One-Stop Centers and Business Services RFP, the Workforce Services RFP and/or the Employment and Economic Development RFP.

# ATTACHMENT(S):

None

## Item #6 - ACTION

# YOUNG ADULT SERVICES FUNDING RECOMMENDATIONS Recommendation Summary April 13, 2017

# **BACKGROUND:**

The WIOA Young Adult Services Request for Proposal (RFP) was released on January 28, 2016. FY 2017-18 is Year 2 of a four year cycle. Current WIOA Young Adult Providers include City of La Habra, Orange County Asian and Pacific Islander Community Alliance (OCAPICA), KRA Corporation, and Saddleback College.

OSY REGION	AGENCY	TOTAL FUNDING
Region 1	O'the of Laddana	<b>#004.000</b>
Cities: Brea, Fullerton, La Habra, Placentia, and Yorba Linda (including adjacent unincorporated areas)	City of La Habra	\$284,803
Region 2	Orange County Asian and	
Cities: Buena Park, Cypress, La Palma, Los Alamitos, Stanton, and Westminster (including adjacent unincorporated areas)	Pacific Islander Community Alliance	\$276,095
Region 3	Orange County Asian and	
Cities: Costa Mesa, Fountain Valley, Huntington Beach, and Seal Beach (including adjacent unincorporated areas)	Pacific Islander Community Alliance	\$280,186
Region 4	Orange County Asian and	
Cities: Garden Grove, Orange, and Villa Park (including adjacent unincorporated areas)	Pacific Islander Community Alliance	\$289,536
Region 5	Orange County Asian and	
Cities: Irvine, Newport Beach, and Tustin (including adjacent unincorporated areas)	Pacific Islander Community Alliance	\$304,960
Region 6	Orange County Asian and	
Cities: Lake Forest, Mission Viejo, and Rancho Santa Margarita (including adjacent unincorporated areas)	Pacific Islander Community Alliance	\$277,350
Region 7		
Cities: Aliso Viejo, Laguna Beach, Laguna Hills, Laguna Niguel, and Laguna Woods (including adjacent unincorporated areas)	KRA Corporation	\$262,187
Region 8		<b>***</b>
Cities: Dana Point, San Clemente, and San Juan Capistrano (including adjacent unincorporated areas)	Saddleback College	\$293,768

ISY REGION	AGENCY	TOTAL FUNDING
Northern Region		
Cities: Brea, Buena Park, Costa Mesa, Cypress, Fountain Valley, Fullerton, Garden Grove, Huntington Beach, La Habra, La Palma, Los Alamitos, Orange, Placentia, Seal Beach, Stanton, Tustin, Villa Park, Westminster, and Yorba Linda (including adjacent unincorporated areas)	City of La Habra	\$296,115

PROGRAM	TOTAL FUNDING
osy	\$2,268,885
ISY	\$296,115
TOTAL	\$2,565,000

# **RECOMMENDATION(S):**

- Approve funding recommendations (as outlined above). All related agreements may be executed at lesser amounts or not executed at all. All funding is considered an "up to" amount.
- 2. Direct staff to determine final FY 2017-18 funding allocations within the parameters outlined in Recommendation #1 above.
- 3. If WIOA funds allocated by the State and/or the carry-in from FY 2016-17 is less than or greater than the estimated amounts, authorize staff to adjust allocations based on percentage increases or decreases.
- 4. Without further OCDB approval, authorize staff to exercise a cost contingency increase not to exceed a total of ten (10) percent of the contract amounts.
- 5. If negotiations do not yield a contract with a current Provider, authorize staff to negotiate with other fundable providers as procured through the WIOA Young Adult Career Program RFP, the Workforce Services RFP and/or the Employment and Economic Development RFP.

### **ATTACHMENT(S):**

None

### Item #7 - ACTION

# WORKFORCE SERVICES FUNDING RECOMMENDATIONS FOR PY 2017-18 Recommendation Summary April 13, 2017

### **BACKGROUND:**

On December 20, 2012, the Orange County Development Board released a Request for Proposals (RFP) for Workforce Services to establish a list of eligible individuals, organizations and municipalities to provide a full range of services related to the Workforce Investment Act programs offered in Orange County. The RFP was advertised on the County's online bidding system. The RFP specified:

- 1. Respondents had the option to submit a proposal for one specific type of Workforce Service or all Workforce Services.
- 2. A five-Year Cycle that includes four renewal years. FY 2017-18 represents year five and final year of the cycle.
- 3. Services will be "project specific" and contracts will be negotiated on an asneeded basis as required for particular project assignment(s), including special grants that are awarded. In some cases, short notice will be required to complete projects, and contractor ability and capacity may determine award and/or project assignment.

The Orange County Development Board approved the Workforce Services RFP Vendor List, and directed Staff to determine and assign projects and associated funds to providers based upon the following factors: a) system needs; b) vendor capacity and demonstrated expertise c) effective utilization of funding; and d) funding availability. The WSRFP vendors has been approved annually since 2013.

Approval of Workforce Services Agreements for a total amount of up to \$5,000,000 annually will allow various Professional and Training Workforce Services related to workforce and economic development activities from July 1, 2017 through June 30, 2018. However, contracts resulting from this RFP are only executed as federal and State or other discretionary funding is made available to the County/OCDB.

### **RECOMMENDATION(S):**

 Direct Staff to determine and assign projects and associated funds to various approved Workforce Services providers based upon the following factors: a) system needs; b) vendor capacity and demonstrated expertise; and c) funding availability.

#### **ATTACHMENT(S):**

Workforce Services Provider List

# Workforce Services Provider List

Service Type	Potential Project Budget Based on Funding Availability	Workforce Services Approved Providers
		Ascend Training Solutions
		Economic Development Results
		Inner Work of Work
		LaunchPad Careers, Inc.
Consultant	\$20,000 — \$500,000	MPT & Inc. / Mary Ann Pranke
Services		Orange County Business Council
		Rochelle Daniels
		Tonia Reyes Uranga
		Vital Link
		WestED
		California Employers Association
		Goodwill of Orange County
0.000 0100		KML dba New Horizons
One-Stop System	\$50,000 - \$1,000,000	Orange County Asian and Pacific Islander Community Alliance
Services		Taller San Jose
		Women Helping Women
		Working Wardrobes
Business Services	\$50,000 - \$500,000	California Manufacturing Tec. (CMTC)

		CGR Management Consultants
		Economic Development Results
		California Employers Association
Project Delivery	\$50,000 - \$400,000	Economic Development Results
		Orange County Business Council
		WestED
Special Projects including the Workforce Innovation Fund (WIF)	\$50,000 - \$1,000,000	Ascend Training Solutions
		Brandman University
		KML dba New Horizons
		OC Dept. of Education
		Saddleback College
		Vital Link
		Working Wardrobes